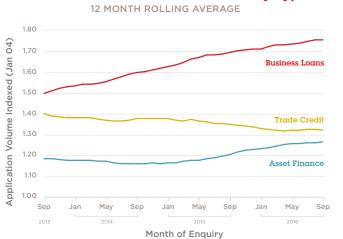
VEDA QUARTERLY **BUSINESS CREDIT DEMAND INDEX**



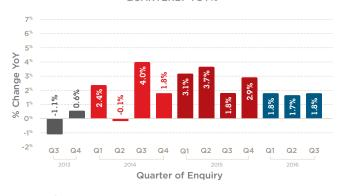
Post-election business credit demand boost short-lived

Commercial Credit Demand Index by Type



Commercial Credit Demand Index

QUARTERLY YOV%



* Veda recomputes the entire index over its lifetime every quarter so there will be a slight adjustment to the above historical figures. Veda normalises the data for a like-for-like comparison.

Overall business credit applications rose



Growth in asset finance



Trade credit applications remained flat

business loan applications





(VS SEPTEMBER QUARTER 2015)

SYDNEY, AUSTRALIA: WEDNESDAY, 12 OCTOBER 2016

Released today, the Veda Quarterly Business Credit **Demand Index** - measuring applications for business loans, trade credit and asset finance - rose at an annual rate of



IN THE SEPTEMBER 2016 QUARTER.

The rate of growth in business credit demand suggests any post-election optimism felt in the business community was short-lived.

Business loan application arowth



drove the outcome of the Index, released today by Veda, Australia and New Zealand's leading provider of consumer and commercial data and insights and a wholly-owned subsidiary of Equifax.

Asset finance applications were also positive

but the growth rate slowed to

from a rate of

in the same period the previous year.



The Veda **Business Credit Demand Index** has historically proven to be a lead indicator of how the overall economy is performing. The behaviour seen in the annual rate of **growth** in **business credit applications** illustrated by Veda's data suggests a steady economic outlook.

Business loan application growth was the **strongest performer** in the September quarter. The increase was driven primarily by the **considerable boost** in mortgage applications, which **rose 14.8%** compared to the same period in 2015.

"The jump in mortgage application numbers this quarter suggests a return to confidence around investment in property, by both local and foreign investors."

> **Neil Shilbury** Veda's General Manager, Commercial Risk



The latest credit data showed continued disparity in business credit demand between



There were, however, early signs of recovery among the mining states, with Queensland leading the way. This positive activity suggests the worst of the post-mining downturn may have passed.



Business credit applications

Growth in **overall business credit** applications **was steady**.



IN THE SEPTEMBER QUARTER

Demand for business credit was **once again strongest** in the ACT, followed by Tasmania, Victoria, and NSW.













Growth rate in the key mining jurisdiction of Queensland reflected an **improved business environment**. However, WA, the NT and SA continued to show a decline in business credit applications.





-7.8%





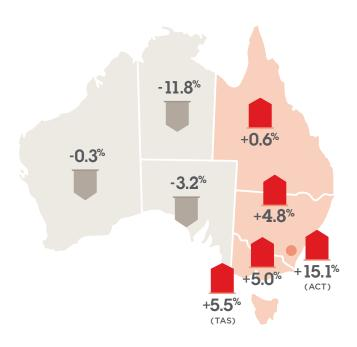


Business loan applications

Business loan application growth **lifted**



IN THE SEPTEMBER QUARTER



Of the non-mining jurisdictions, the strongest growth by a significant margin was seen in the ACT. Tasmania, Victoria and NSW all experienced growth, while SA recorded a fall.

As expected, the mining jurisdictions were weaker than the non-mining jurisdictions. Queensland was the strongest performer, trailed by WA and the NT, which both showed falls.

Within business loans:



Lending proposals

+5.3% eased again



Mortgage applications

+14.8% picked up strongly



Overdrafts

+1.2% also increas

IN THE SEPTEMBER QUARTER



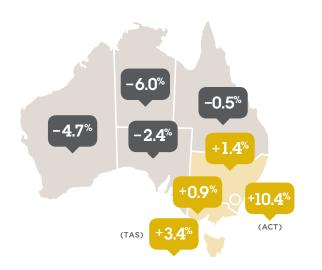
Trade credit applications

Trade credit applications were flat

→ +0.0%

IN THE SEPTEMBER QUARTER

Growth in trade credit applications was recorded in the ACT, Tasmania, NSW, and Victoria. Queensland, SA, WA, and the NT showed **falls** in trade credit applications.



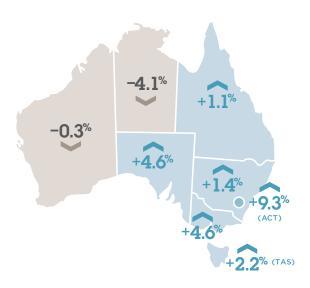


Asset finance applications

Growth in asset finance applications eased slightly



IN THE SEPTEMBER QUARTER



Across the **non-mining jurisdictions**, growth in asset finance applications was strongest in the ACT, followed by Victoria, SA, Tasmania, and NSW.

In the **mining jurisdictions**, Queensland showed the strongest demand for asset finance, while applications fell in both WA and the NT.

"Queensland's **strong performance** across the board, compared to the other mining jurisdictions, indicates the state is emerging from the post-mining boom downturn. In particular, we have seen a notable **return to investment** in asset finance in Queensland."



Commercial Risk

Applications for hire purchase **fell again** in the September quarter, and continued to weigh heavily on the overall result for asset finance applications.

-15.9%



Growth for commercial rental and motor vehicle loans eased this quarter, while bill of sale and leasing applications increased.



Motor vehicle loans

+11.4%



Leasing

+12.5%



Commercial rental

+7.1%



Bill of sale

+25.8%

IN SEPTEMBER QUARTER 2016

For more information please contact:

Philippa Hill at Veda

Mark Philippa.Hill@veda.com.au

02 9278 7963

About Veda

Veda is a data analytics company and the leading provider of credit information and analysis in Australia and New Zealand. From its core credit bureau business established in 1967, Veda has expanded to deliver a suite of credit and other analytical products targeted to consumers and specific industry segments.

Veda's customers use data intelligence provided by Veda to make decisions on credit risk, verify identity and employee background, reduce identity theft and fraud, and undertake digital marketing strategies.

In February 2016, Equifax Inc., a global leader in information solutions, closed its acquisition of Veda. Equifax powers the financial future of individuals and organisations around the world, using its strength of unique trusted data, technology and innovative analytics. Together, Veda and Equifax offer their customers world-leading insights and knowledge to help them make informed decisions.

www.veda.com.au

DISCLAIMER

Purpose of Veda media releases:

Veda Indices releases are intended as a contemporary contribution to data and commentary in relation to credit activity in the Australian economy. The information in this release is general in nature, is not intended to provide guidance or commentary as to Veda's financial position and does not constitute legal, accounting or other financial advice. To the extent permitted by law, Veda provides no representations, undertakings or warranties concerning the accuracy, completeness or up-to-date nature of the information provided, and specifically excludes all liability or responsibility for any loss or damage arising out of reliance on information in this release including any consequential or indirect loss, loss of profit, loss of revenue or loss of business opportunity.

veda.com.au

© Copyright Veda 2016

